Prysmian Group INSTALLATION INSTRUCTION

2 Port Breakout Unit XCPSC01046

Description

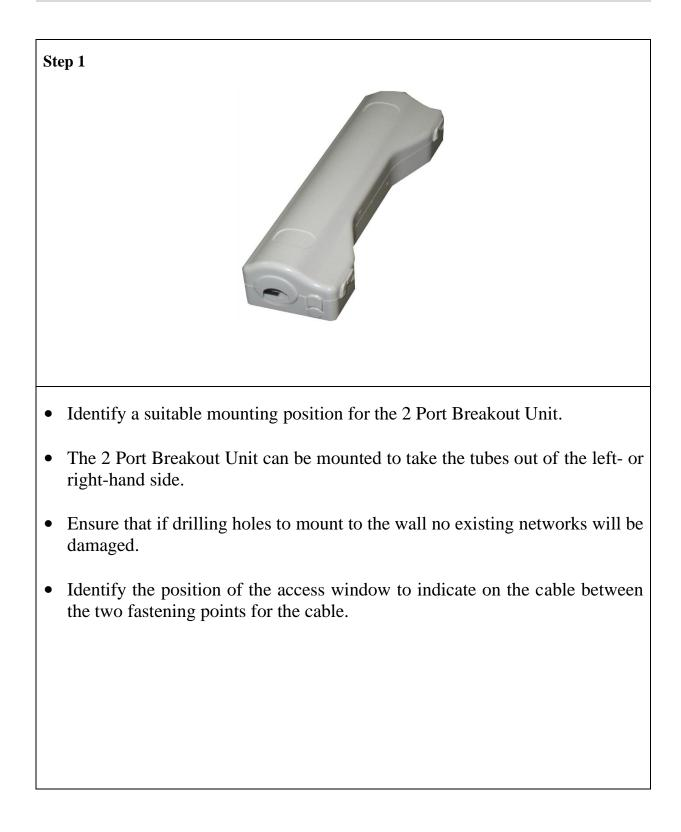
The Verticasa Breakout Unit – 2 Port is typically used in multi dwelling units to breakout and distribute the fibres from an in-line Verticasa cable into up to two drop tubes, for routing to customer premises. It has the capacity to accommodate Verticasa cables of up to 15mm in diameter. It enables a window to be cut in the cable to access the fibres, which can be spurred of into drop tubes of 5mm in diameter. The unit is to be used with Verticasa Internal Drop Tube which is an LSOH tube with a low friction liner. The tube has a pulling rope pre-installed to ease the connection and routing of the fibres.

Kit Contents

Description	Qty
Breakout Unit Base	1
Breakout Unit Cover	1
Cable Ties	2
Wall Fixing Kit	1
Additional Items: Verticasa Drop Tube – XBFSC00359, XBFSC00359, XBFSC00383 Verticasa Stripping Tool 12 Fibre – XCPSC00567 Verticasa Stripping Tool 24/48 Fibre – XCPSC00568	

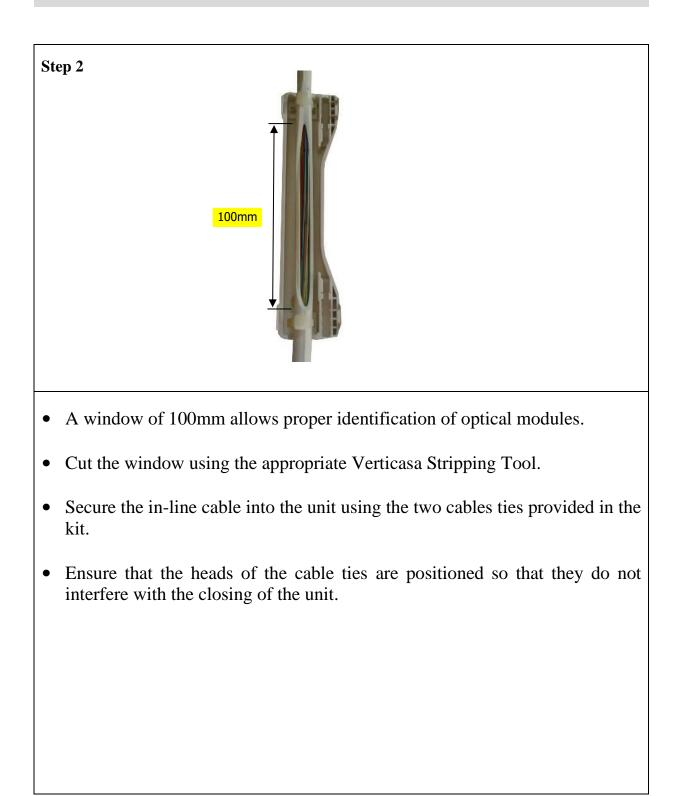
Prysmian Group INSTALLATION INSTRUCTION

Installation



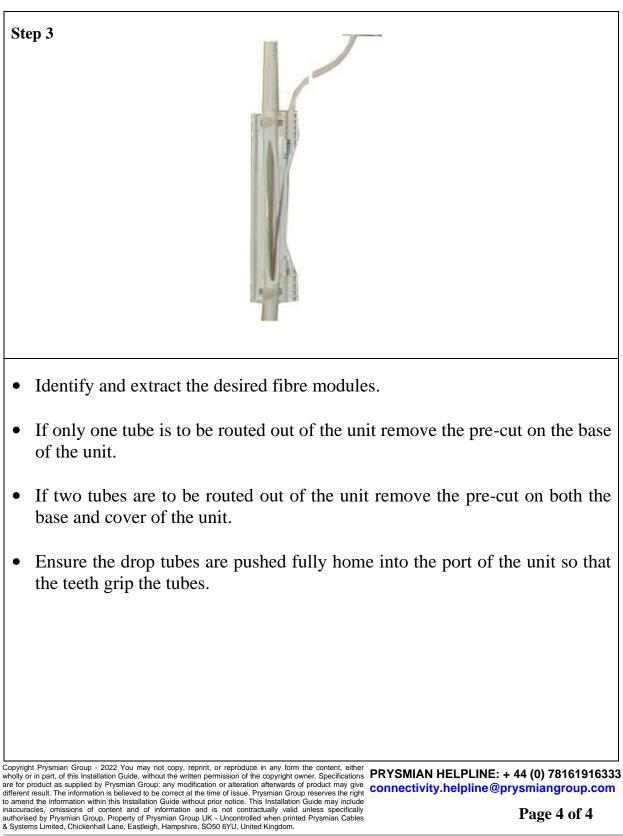
Prysmian Group INSTALLATION INSTRUCTION

Installation



Prysmian **INSTALLATION INSTRUCTION**

Installation



Page 4 of 4